



Disclaimer

The information contained in this presentation is only current as of its date. All actions and statements made herein or otherwise shall be subject to the applicable laws and regulations as amended from time to time. There is no representation that all information relating to the context has been taken care off in the presentation and neither we undertake any obligation as to the regular updating of the information as a result of new information, future events or otherwise. We will accept no liability whatsoever for any loss arising directly or indirectly from the use of, reliance of any information contained in this presentation or for any omission of the information. The information shall not be distributed or used by any person or entity in any jurisdiction or countries were such distribution or use would be contrary to the applicable laws or Regulations. It is advised that prior to acting upon this presentation independent consultation / advise may be obtained and necessary due diligence, investigation etc may be done at your end. You may also contact us directly for any questions or clarifications at our end.

This presentation contains certain statements of future expectations and other forward-looking statements, including those relating to our general business plans and strategy, our future financial conditions and growth prospects, and future developments in our industry and our competitive and regulatory environment. In addition to statements which are forward-looking by reason of context, the words 'may, will, should, expects, plans, intends, anticipates, believes, estimates, predicts, potential or continue' and similar expressions identify forward looking statements.

Actual results, performances or events may differ materially from these forward-looking statements including the plans, objectives, expectations, estimates and intentions expressed in forward looking statements due to a number of factors, including without limitation future changes or developments in our business, our competitive environment, technology and application, and political, economic, legal and social conditions in India. It is cautioned that the foregoing list is not exhaustive.

This presentation is not being used in connection with any invitation of an offer or an offer of securities and should not be used as a basis for any investment decision.



From North East to East



From Growth to Efficiencies



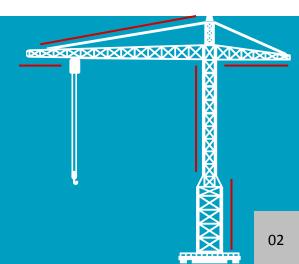
From Commodity to Brand



From Capacities to Capabilities



We are expanding the growth horizon and creating a differential.



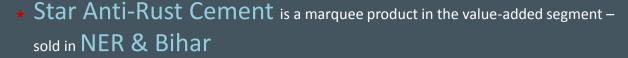
The Birth of a Star



- ★ 2001 The Star was born
- ★ 2005 Operations commenced
- ★ Largest Cement manufacturer in NER



- ★ Emerging market player in Eastern India (WB, Bihar & Jharkhand)
- Star Ferro and Cement Limited (listed on BSE & NSE)
- ⋆ Strategically located Cement Manufacturing Facilities
- Cement Business operates under CMCL & its subsidiaries



Quality endorsement ISO 9001:2008, ISO 14001:2004 and OHSAS 18001 certified







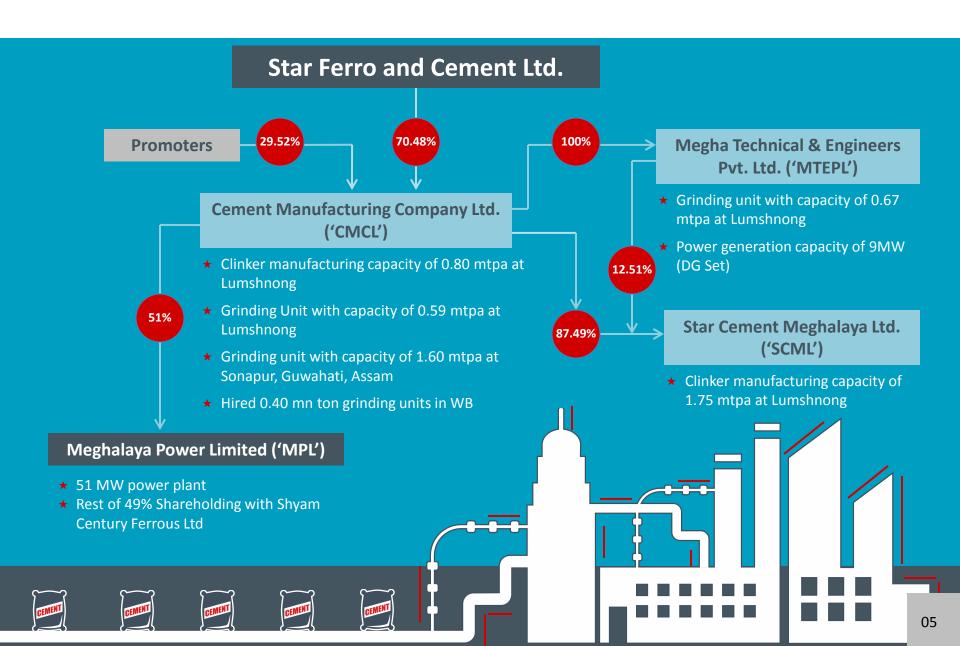
Counting the Stars





The Star Bandwidth





Strong NER Roots



Promoters have strong links with NER - a crucial factor behind SFCL's success

Mr. Sajjan Bhajanka, Chairman & MD

Experience

★ Graduate with 45 years of industry experience in Plywood, Laminates, Ferro-Alloys, Tea and Cement Industry

Other Memberships

- ★ Chairman of Century Plyboards (I) Ltd
- ★ Considered as icon of Indian Plywood industry
- ★ President of Federation of Indian Plywood and Panel Industry & All India Veneer Manufacturers Association
- ★ President of 'Friends of Tribals Society'

Mr. Rajendra Chamaria, VC & MD

Experience

★ Rich experience of 30 years in cement and concrete sleepers industry with excellent project execution skill and production knowledge

Other accolades

★ Well conversant with all acts, bylaws and procedural matters relating to Environmental and Forest Act, Factories Act and Commercial & Labour Laws

Mr. Sanjay Agarwal, Managing Director

Experience

★ Graduate with 30 years of industry experience

Other memberships and accolades

- ★ Instrumental in successful marketing and branding of 'Century Ply' and 'Star Cement'
- ★ CEO & MD of Century Plyboards (I) Ltd.

Mr. Brij Bhushan Agarwal, VC & Director

Accolades

★ Driving force behind Kolkata based Shyam Group of Companies, the leader in steel manufacturing in Eastern India

Other Directorship

★ MD of Shyam Sel & Power Ltd.

Mr. Prem Kumar Bhajanka, Executive Director

Experience

★ Graduate with 30 years of industry experience

Other accolades

- ★ Excellent site management and project execution skills
- ★ Instrumental in execution of CMCL's projects

Professional Management



Key Management personnel running the organisation in a very professional manner

Mr. Pankaj Kejriwal, Executive Director

Education

★ Chemical Engineer with experience of over 15 years

Responsibilities

- ★ Sound knowledge of technical aspects
- ★ Responsible for erection & commissioning of new projects

Mr. Jyoti S. Agarwal, President, Sales & Marketing

Education & Experience

★ M. Com with varied experience of over 30 years in cement industry

Other experience

★ Worked at senior positions in Aditya Birla Group and Ambuja Cement Limited

Mr. Prakash Panda, Sr. GM (Human Resources)

Education & Experience

★ MBA in HRM & LLB with 24 years experience

Other experience

★ Worked at Senior positions in Bharti Airtel and Reliance Communications

Mr. Sanjay Kr. Gupta, CEO

Education & Experience

★ FCA with varied experience of over 22 years with 18 years in the cement industry

Responsibilities

★ Responsible for overall growth & profitability of the company and meeting company's operating & financial goals

Mr. Dilip Kr. Agarwal, CFO

Education & Experience

★ FCA with varied experience of over 24 years including 16 years in the Cement industry

Responsibilities

★ Responsible for F&A, Taxation, Statutory Compliance & Vendor Management

Mr. A.K. Sinha, Senior Technical Person

Experience

★ 44 years of rich experience in cement industry

Other experience

★ Worked for 17 years in Birla Corp. and 19 years in CCI


Responsibilities

★ Contribution in project planning, process and machinery, techno-economic evaluation etc.

Journey of a Star



Cumulative capacities at the end of financial years



What Makes Star Cement Tick?



Strategic Location,
Proximity to Raw
Materials & Market

Adequate plant capacities to cater to the market

Dependable raw material source and easy availability of power

Beneficiaries of fiscal incentives

Well-established brand in NER with strong consumer focus


Superior Brand mix and innovative marketing strategies Market
dominance steered
by strong network
and retail-centric
business model

Strong NER roots

Successful
Financial Track
record - Highest
EBITDA margins in
the industry

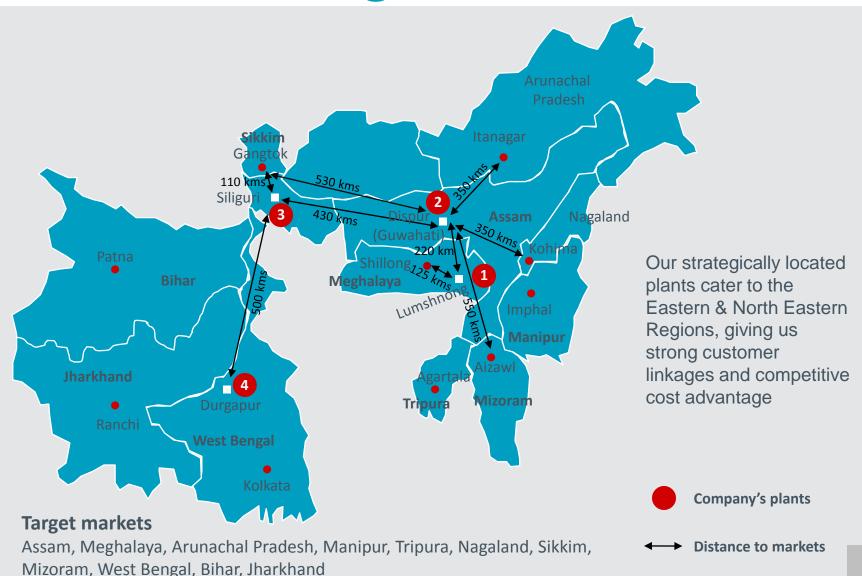
Eyes on replicating the success of NER to Eastern India

A look at each of our trigger strengths.....



Location Advantage: The Game Changer





The Star Logistics Edge



- ★ Limestone mines are located within 2-3 kms of our plants, providing strong raw material linkage, easy accessibility and uninterrupted supply of raw material
- ★ Coal is available in close proximity, ensuring cost and operational efficiencies
- ★ Availability of coal also provides strong back-up for the Company's 51 MW power plant
- ★ When compared to peers, our strategically located plants cater to the Eastern & North Eastern Regions, helping us optimise and rationalise costs.

Proximity to raw material leads to lower logistics costs, which otherwise constitute a significant component of the overall cost of production. This, coupled with the ability to supply at the doorstep of customers and end-users through a well-established dealer-distributor network, gives us a distinct advantage compared to our peers.



The Star Strategic Edge



- ★ Untapped NER and Eastern markets have strong potential for further growth
- ★ Over the last few years, cement arrivals in NER from mainland players has come down to 10% from 30% owing to strong location advantage for the existing players in NER
- ★ Strong entry barriers for new players in these regions
- ★ No new capacities in pipeline in NER
- ★ Captive mines that are home to high quality limestone having calcium oxide content greater than 49% (higher than rest of India), having limestone reserves of more than 80 years
- ★ Availability of high quality coal in proximity
- ★ Star's established presence, extensive distribution network and high brand recall

Star enjoys the highest volume growth in NER and has adequate capacities for 25% growth target over the next two years, allowing it to serve the high potential market

| Manufacturing | Units | Capacity | | |
|------------------|-------|------------------|-------|--|
| Meghalaya | 4 | Cement (Mn Ton) | 3.40 | |
| Assam - Guwahati | 1 | Clinker (Mn Ton) | 2.60 | |
| WB (Hired Units) | 2 | Power (MW) | 51.00 | |
| | | | | |

The Star Fiscal Edge: Financial Incentives



SFCL's plants enjoy many fiscal benefits granted by Central / State Governments

| | Exemption | Balance Exemption period | | | | |
|--|---|--------------------------|-----------------------------|--------------------|------------------|--|
| | | SCML | CMCL-GGU | CMCL-LMS | MTEPL | |
| Income Tax | 100% under Section 80 IE, subject to MAT | 8 years | 8 years | - | 2 years | |
| Excise Duty on Clinker Cement | 75% 75%/36%^ | 8 years | - ^8 years | 2 years 2 Years | - ^2 years | |
| Central Sales Tax | 99% | 5 years | - | - | - | |
| VAT | 99%^^ | 5 years | ₹ 275 Crs / 5 years | - | - | |
| Freight Subsidy Inward Within NER* Outside NER Outward Within NER* Outside NER | 90% 90% 50% 90% | - - 3 years - | - - 3 years - - | - - - - | - - - - | |
| Capital Investment Subsidy | 30% of Investment in Plant & Machinery | One time | One time | - | - | |

^{^^}At GGU unit, VAT exemption is 99% upto 200% of FCI ^ 75% for integrated units and 36% for standalone grinding units

^{*}Freight subsidies are not available for intra-state movements

Powering Growth



Power

- ★ Availability of best quality low cost coal ensures increased benefits for power plant
- ★ Captive power ensures non-dependency on grid power
- ★ Fly ash generated from power plant is used in cement plants at almost nil cost





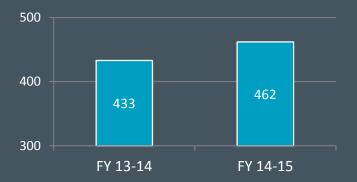
The Mark of a Star: Branding Success



- ★ For Star Cement, cement is not merely a commodity and therefore, we do not sell cement, rather we build and sell brands
- ★ Our Brands have a very high recall value, enabling repeat customers
- ★ Star is the most preferred brand in NER and enjoys deep consumer trust

Concentrated launches in select markets backed by strong budgets, innovative aggressive marketing and sufficient plant capacities

Advertising and Brand Promotion spends annually (₹ Mn)



Annual spend targeted from FY 15-16 onwards: ~ ₹ 500 Mn

Regular Brand Investment

- Aggregate Brand investment of ~ ₹ 1,500 Mn in the last decade
- Very aggressive campaign for Brand Launch in WB, BH & JHK

Celebrity endorsements

⋆ Debojit Saha, Saurabhee Debbarma, Lou Majaw, Mami Varte & Late Bhupen Hazarika

Awards and Accolades



16

Award for 'Most preferred Cement brand' for 5 years consecutively at the North **East Consumer Awards**

Awarded first prize in the Thermal Power Station Sector - National Energy Conservation Award, 2014

Most preferred cement brand by AREIDA from 2010 to 2013

Limestone Mines in Khub stood 'First' in the category of Overall performance during North East **Metalliferous Mines Safety** Week in 2011-12

ICC Environment Excellence Award 2012 (Category: Large Business Organisation **Greentech HR Silver Award** 2012, for Outstanding Achievement in Best Strategy

Silver awards (Cement sector) at Greentech Environment Awards, 2010 & 2011

Award from Indian Chambers of Commerce (ICC) in Business category For Substantial **Contribution and Social** Development of the NER region in 2011

Silver award at The **Economic Times India** Manufacturing Excellence Awards 2011 Chain excellence)

Assam Udyog Bikash Award in 2009, in recognition of the Outstanding Contribution to Assam economy through the MSME sector

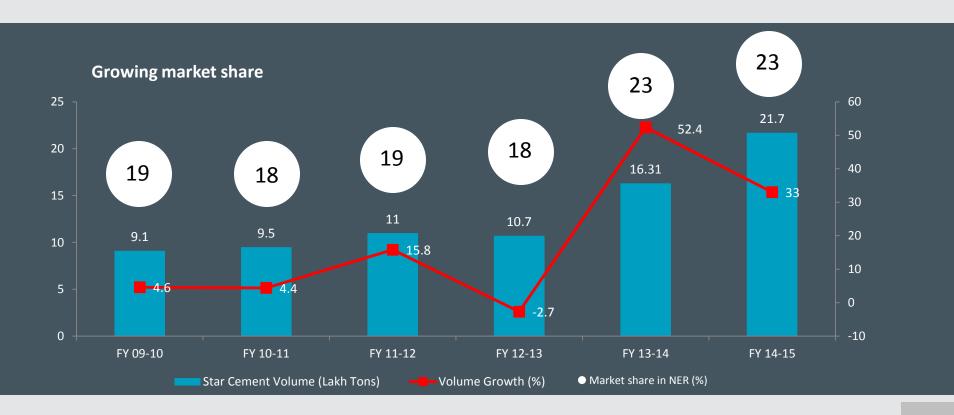
Certificate of Special Merit for research paper at 11th **NCB International Seminar** on Cement and Building Materials, 2009



The Star Shines Bright and Strong



- ★ Enjoys a leadership position in the North East with 23% Market share
- ★ Gradually increasing share in the Eastern region through concerted efforts
- Strong dealer and distributor network built over the years, steering year-on-year growth, enabling leadership position in market



Marketing the Star Brand



Innovative strategy, large distribution network, pioneering initiatives

- ★ Pioneers in initiating distribution through direct network, i.e. Dealers rather than C&F agents in NER
- ★ Building Brand in markets of West Bengal, Bihar and Jharkhand
- ★ Consumer-centric strategic approach initiated attractive schemes like 'Kismat ki Bori' offer, 'Dhan Varsha', Gifts to dealers, masons, customers etc.
- ★ Out-of-the box marketing strategy to attract maximum potential consumer base advertisements at 'Pan' Shops, local TV, in addition to the traditional billboard/hoarding advertisements



Marketing the Star Brand



Innovative strategy, large distribution network, pioneering initiatives

Technical assistance to retail consumers to ensure better connect - drives demand and builds brand confidence

- ★ Value-enhancing technical marketing for customers
- ★ On-site technical support to customers through unique concept of mobile vans manned by experts
- ★ 'SMS' helpline for customer education
- ★ Toll-free Customer care number
- Star Tech Conferences a unique forum to bring together engineers, professors and experts for value enriching discussions



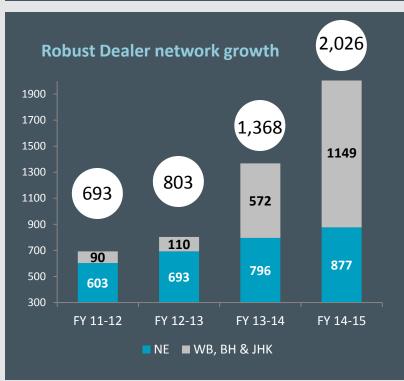




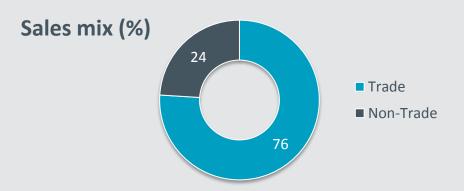
Retail-driven Marketing strategy



| Distribution Network | | | | |
|----------------------|--------|--|--|--|
| Retailers | 5,000+ | | | |
| Dealers | 2,000+ | | | |



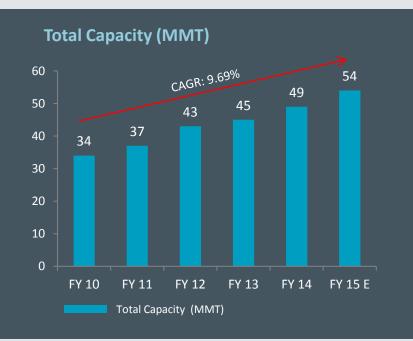
- ★ Distribution network spread across 11 states
- ★ While our peers adopted the wholesaler model, we have built on our strong network of partners over the last decade
- ★ The result Deeper penetration, greater reach, higher market share
- + Higher proportion of trade sales resulting into higher Cement realisation per ton

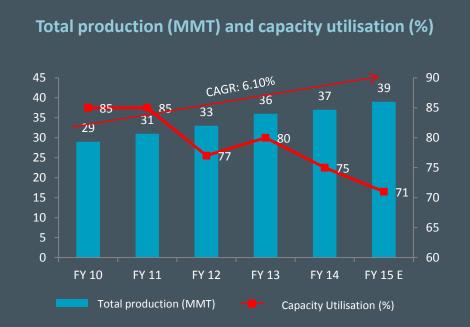




East India: Huge Untapped Potential



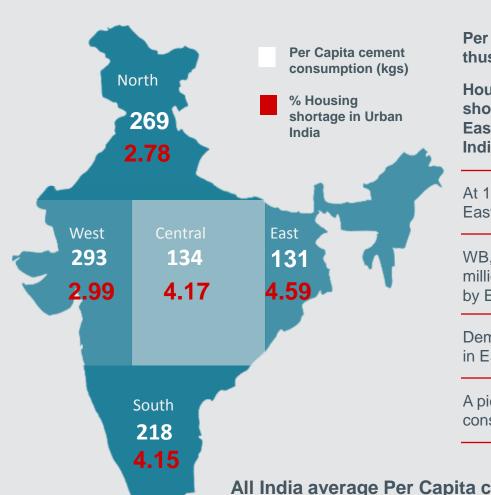




- ★ Cement production in the Eastern regions has grown at a CAGR of 6.1% and is expected to grow at a CAGR of 9-10% in the next 5 years
- ★ Demand is expected to grow at a steady pace through increased allocation
- ★ Government focus on infrastructure to boost growth through increased allocation in housing, infrastructure and commercial real estate segments will drive the cement demand
- Special focus on rural and semi-urban areas through large infrastructure and housing development projects

East India: **Huge Untapped Potential**





Per capita cement consumption in East is the lowest, thus underlining huge potential for growth

Housing shortage in Urban India - Of the total housing shortages in urban India, East alone contributes to 15%. East and Central put together contributes ~37% of all India urban housing shortages

At 131 kg, per capita consumption is among the lowest in East (national average – 210 kg per year)

WB, BH, JHK account for urban housing shortage of 2.52 million units (15% of national housing shortage is accounted by East India)

Demand for cement is expected to grow in high single digits in East India

A pick-up in infrastructure development will trigger cement consumption demand in these states

All India average Per Capita cement consumption - 210 kg All India average Housing shortage in Urban India - 18.68%

North East Region: An Expanding Opportunity Landscape

₹ STARCEMENT Solid Setting

8 states with abundant

Natural Resources

Limestone, Coal, Dolomite, Quartz, Granite, Sandstone, Shale



Special Category **States**with **NEIIPP**, 2007 &
State Policies supporting
Industrial Investments



Separate Ministry for

the Region – Doner (Development of North Eastern

Region) to **boost**

development



Central government's infrastructure development thrust



Roads - Special Accelerated Road Development for North East (SARDP-NE) and National Highway Development Programmes (NHDP) in NER for 10,141 kms at est. Cost ₹ 33,500 Crores.*



Airports - 5 sanctioned, 8 in pipeline, ₹ 5,000 Crores Investment is expected during next 10 years,



Railways - 20 ongoing new line, gauge conversion & double line projects in NER being executed at an estimated cost of ₹ 38,360 Crores



Hydro Power - Largest Hydro power potential in India is in NER with 98% still untapped, 63000 MW of Hydro Power capacity identified; 14000 MW already allotted to Pvt. Players which will result in ~14 Mn Tons of Cement Demand

Non-Lapsing Central Pool of Resources – Unspent amount of 10% Budgetary allocation for NER Infrastructural Development

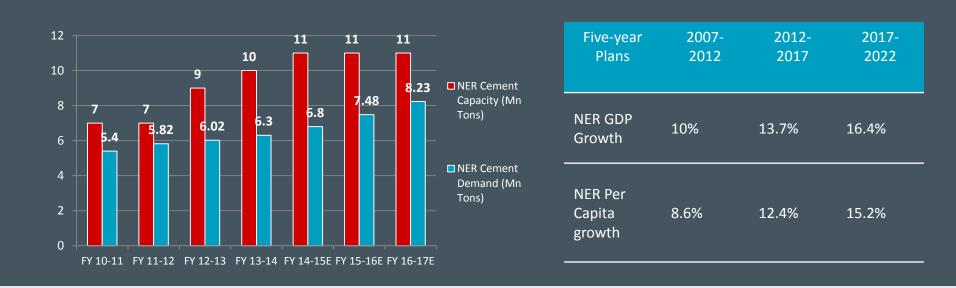


Vision 2020 & Look East Policy – Focused on boosting trade investments and relationships with **neighboring countries**, thereby opening up greater infra development opportunities



North East Region: Opportunities Galore





- ★ 10% p.a projected growth of cement industry (CAGR of 7% in last 5 years)
- ★ Potential for growth current per capita cement consumption is 142 kg
- ★ Major players Star Cement and two others catering to 65% of cement demand and deriving benefit of economies of scale
- ★ Consolidation on the cards as small players expected to be edged out eventually
- ★ No new major capacities in pipeline in the region
- ★ Cement arrivals in NER from mainland players have come down from 30% to 10% gives advantage to players in NER

The Star is Set to Shine Brighter: STARCE More Frontiers of Growth

- Further growth in high potential areas by leveraging operational and financial efficiencies
- Seize the growth opportunities in NER, Eastern Region partner the government's initiatives to boost infrastructure
- Strengthen and expand dealer/distribution network to capture Eastern markets and deepen penetration into NER
- Explore and tap new markets to boost margins
- Grow product portfolio with new, niche and quality brands
- Set-up capacities to cater to incremental demands of the region
- Build on trading strengths, retail services
- Expand technical services to enhance customer service and brand building
- Enhance brand recall through innovative marketing strategies, more CSR initiatives

The Numbers Speak: Successful Financial Track Record



| 2 |
|----------|
| <u>_</u> |
| 0 |
| S |
| 9 |
| 5 |
| S |
| = |
| <u>a</u> |
| Z |
| |
| Ü |

| In ₹ Crores | 2010-11 | 2011-12 | 2012-13 | 2013-14 | 2014-15 |
|------------------------|---------|---------|---------|---------|---------|
| Gross Sales | 504 | 597 | 625 | 1,123 | 1473 |
| Net Sales | 486 | 565 | 595 | 1,028 | 1430 |
| EBIDTA | 152 | 145 | 120 | 234 | 437 |
| EBIDTA Margin (%) | 31% | 26% | 20% | 23% | 31% |
| Cash Profit | 151 | 124 | 88 | 154 | 345 |
| EBIT | 127 | 117 | 76 | 77 | 213 |
| PBT | 118 | 91 | 49 | (4) | 126 |
| PAT | 125 | 90 | 43 | (4) | 119 |
| PAT Margin (%) | 26% | 16% | 7% | 0% | 8% |
| Net Fixed Asset | 543 | 987 | 1259 | 1242 | 1069 |
| Total Capital Employed | 932 | 1392 | 1881 | 1927 | 1935 |
| Long Term Debt | 275 | 599 | 827 | 794 | 691 |
| Share Capital | 42 | 42 | 42 | 42 | 42 |
| Net Worth | 514 | 604 | 859 | 843 | 921 |
| ROE (%) | 24% | 15% | 5% | 0% | 13% |
| ROCE (%) | 14% | 8% | 4% | 4% | 11% |
| Debt Equity Ratio | 0.53 | 0.99 | 0.96 | 0.94 | 0.75 |
| EPS | 28.77 | 21.43 | 10.24 | (1.00) | 28.30 |

CONSOLIDATED FINANCIALS

The Numbers Speak: Successful Financial Track Record

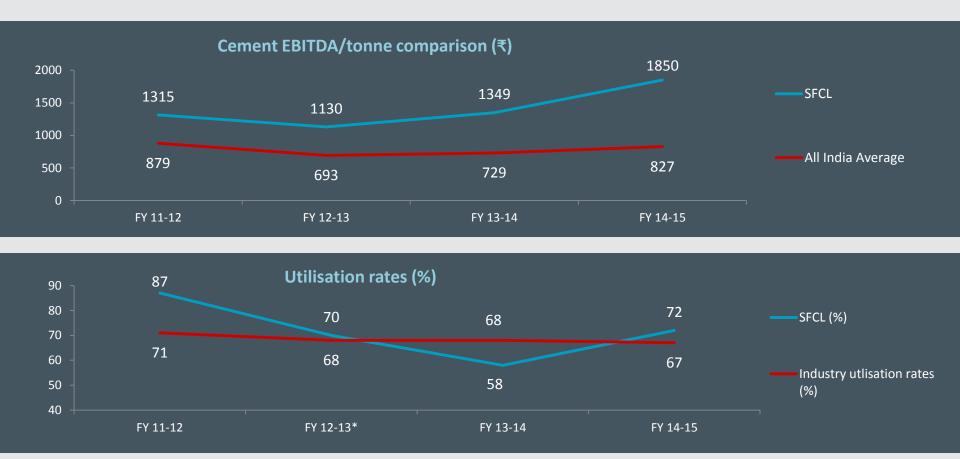


Star Ferro & Cement Ltd

| In ₹ Crores | 2012-13 | 2013-14 | 2014-15 |
|------------------------|---------|---------|---------|
| Gross Sales | 694 | 1,171 | 1,473 |
| Net Sales | 660 | 1,173 | 1,430 |
| EBIDTA | 120 | 257 | 436 |
| EBIDTA Margin (%) | 18% | 22% | 30% |
| Cash Profit | 88 | 167 | 344 |
| EBIT | 70 | 96 | 212 |
| PBT | 41 | 8 | 125 |
| PAT | 25 | 6 | 83 |
| PAT Margin (%) | 4% | 1% | 6% |
| Net Fixed Asset | 1,294 | 1,272 | 1,069 |
| Total Capital Employed | 1,884 | 1,858 | 1,969 |
| Long Term Debt | 765 | 657 | 691 |
| Share Capital | 0.05 | 22 | 22 |
| Net Worth | 693 | 686 | 680 |
| ROE (%) | 4% | 1% | 12% |
| ROCE (%) | 4% | 5% | 11% |
| Debt Equity Ratio | 1.10 | 0.96 | 1.02 |
| EPS | 498.40 | 0.28 | 3.76 |

EBIDTA Margins viz'-a-viz' Industry





^{*}GGU capacity expansion during the last quarter of FY 12-13

Source: Industry, IIFL Research

EBIDTA Margins almost double the industry standards
Highest EBIDTA Margins, despite lower capacity utilisation
Poised to meet growing demand potential in NER with available spare capacity



Thank You

Mr. Sanjay Kr. Gupta

+91 98300 45256

+91 33 24484172

sanjaygupta@cmcl.co.in

www.starferrocement.com